

## THE PRICE VERIFICATION SYSTEM (PVS)

August 2023

### THE PRICE VERIFICATION SYSTEM (PVS)



# What is the Price Verification System VERIFICATION (PVS)?

The Price Verification System (PVS) is an initiative by the Central Bank of Nigeria to benchmark the price of imported items in line with global standards. The objective is to control Foreign Exchange (FX) remittance in the foreign exchange market in Nigeria.

### THE PRICE VERIFICATION SYSTEM (PVS) CONT'D



The Price Verification System does not interact with the single window trade platform.

The Price Verification System is built to monitor the remittance of Foreign Exchange by importers in the foreign exchange market.

The Price Verification System does not impact the judgement of the Nigeria Customs Service (NCS) on duty payment as the NCS has its own benchmark for price review.

Importers will register on the system using their Tax Identification Number (TIN).

The Price Verification System has a pricing threshold between - 2.5% to +2.5%. The price of import item within this range is acceptable for import, otherwise it will be rejected.

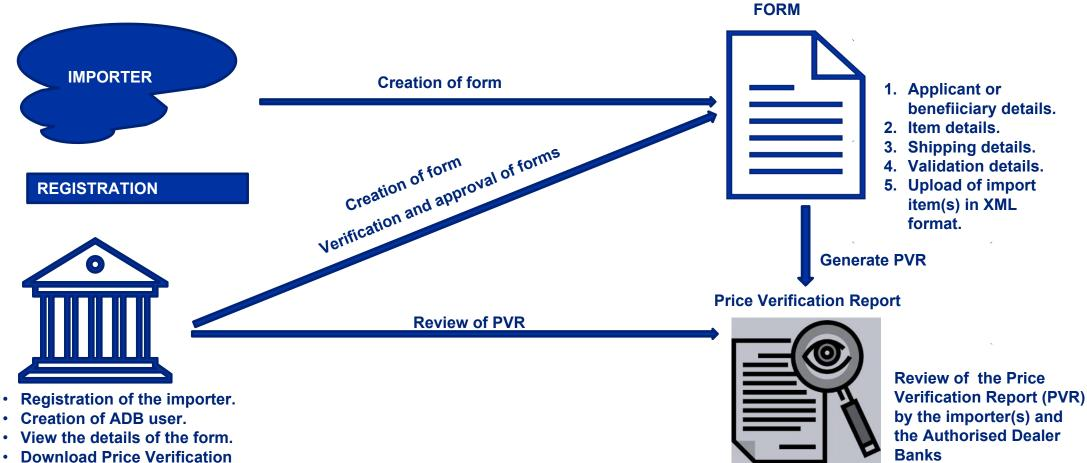
Form M requests initiated (submitted and validated) before 31 August 2023 will not require the PVS.

The Price Verification System is accessible to importers and Authorised Dealer Banks (ADB).

The items on the list of 42 items not valid for FX will require CBN approval.

### THE PRICE VERIFICATION SYSTEM WORKFLOW PROCESS





Download the XML format.

• Input MF number.

Report (PVR).

PRICE VERIFICATION SYSTEM(PVS)

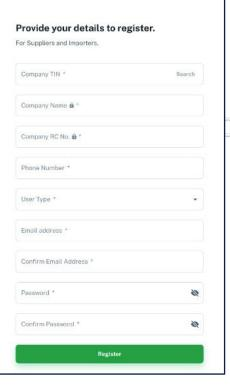
### IMPORTER REGISTRATION AND FORM CREATION PROCESS



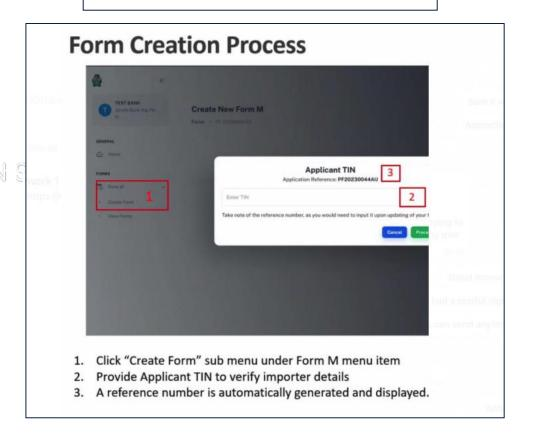
### **Importer Registration**

### **Importer Registration**

- 1. Importers are expected to provide a valid TIN
- Once TIN is validated, Company Name and RC will be populated.
- Importer should fill all necessary field on the form and click register to proceed.
- Once Registration is successful, Importer can login to the portal with the credentials provided during registration



### **Form Creation Process**



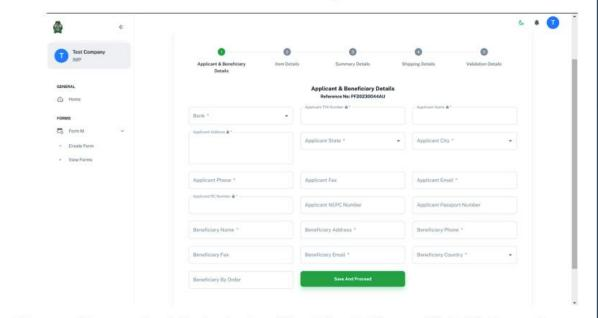
### IMPORTER REGISTRATION AND FORM CREATION PROCESS CONT'D



### **Applicant and Beneficiary Details Page**

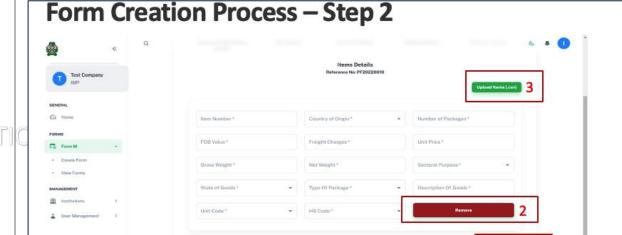
Once the Tax Identification Number (TIN) is validated, the necessary fields retrieved from the TIN Service are pre-filled.

### Form Creation Process – Step 1



Step one of form creation is the Applicant and Beneficiary Details page. Kindly fill all compulsory fields on the form and click "Save and Proceed" to continue with form creation.

### **Line Items Details Page**



Step Two of form creation is the Line Items Details page. Kindly fill all compulsory fields on the form and click "Save and Proceed" to continue with form creation.

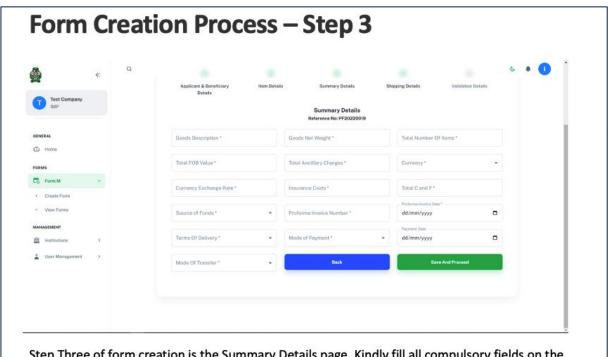
- 1. Click to add as many line items as required
- 2. Click to remove a line item
- Click to use the bulk upload feature by uploading a csv/xlsx file based on the required template containing all line items to be added.

NOTE: You are required to fill the new form fields generated from HS Code selection.

### IMPORTER REGISTRATION AND FORM CREATION PROCESS CONT'D

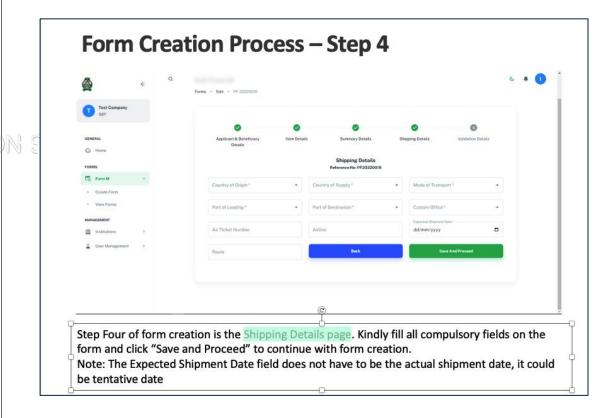


### **Summary Details Page**



### Step Three of form creation is the Summary Details page. Kindly fill all compulsory fields on the form and click "Save and Proceed" to continue with form creation.

### **Shipping Details Page**



### IMPORTER REGISTRATION AND FORM CREATION PROCESS CONT'D



### **Validation Details Page**

# CottedA. India Cotted

Step Five of form creation is the Validation Details page. Kindly fill all compulsory fields on the form and click "Save and Proceed" to continue with form creation.

Upon submission, a Price Verification Report is generated and sent to the Institution's email address and is also available to the institution users on the portal for download.

Note: Form cannot be edited once Report has been generated.

### **Bank duties**



### The duties of an Authorised Dealer Bank:

- 1. Form verification: With the PVS reference generated, the ADB will verify the form created. The Form M reference (MF) will be used to create a relationship with the single window portal. This is done by the Financial Institution REVIEWER.
- 2. Form Approver: Following the form verification, the form will be approved by the Financial Institution APPROVER to confirm all neccesary actions have been verified and the form is valid.

### FREQUENTLY ASKED QUESTIONS (FAQs) ON THE PRICE VERIFICATION SYSTEM



Q: How will I access the PVS portal?

A. The PVS will be accessed via a new portal to be created by CBN. Details of the portal will be shared.

Q. How do Banks and clients access the portal?

A. The CBN created Bank admins who will in turn create bank users. Customers will generate it themselves using their TIN details.

Q. How does the PVS compute price analysis?

A. For analysis, the Customer or bank will input the Detailed Goods Description (DGD) unto the PVS portal. The PVS portal will then compare the customer declared price against Societe Generale de Surveillance (SGS) global price database. SGS claims to have a global sale database for all items sold globally

Q. What variance is acceptable?

A. Based on Jan 2022 circular, only a variance of 2.5% will be acceptable. However, if so required, the CBN may elect to communicate a new tolerance.

Q. Is there any integration to the Nigeria Single Window (NSW).

A. No, there is no integration to NSW. Banks will be responsible for making judgement calls based on PVS report.



### THANK YOU